
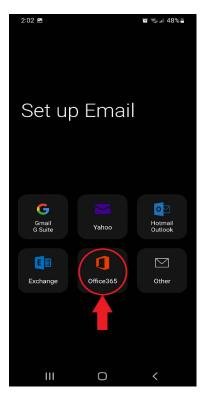
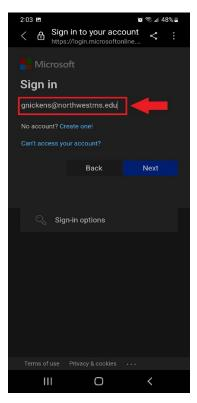
1. Locate the default Mail app on your Android phone and open it.



2. Select Office365.



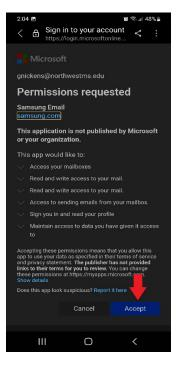
3. Enter your Northwest email login.



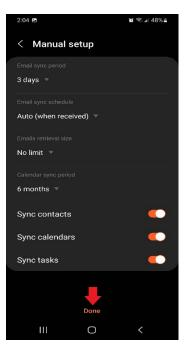
4. Enter your password.

2:04 🖪			48%
	n in to your acc		:
DORTHWEST			
\leftarrow gnickens@northwestms.edu			
Enter password			
Your account will be remembered on this device.			
Forgot my pass			
		Sign i	
111	0	<	

5. Allow Mail app permissions if requested.



6. Select "Done"



7. Name the mailbox something to differentiate it from your personal mailbox (ie. Northwest, NWCC, ect.)

