Dear student,

Elsevier HESI Testing and your school have partnered to bring you the best, most reliable testing products available.

The link below will take you directly to the page where you will make the payment by credit card. If you are having any difficulty with the link, just follow the steps below and use the payment ID **22978** on the last page.

Click on the link below and then create your Evolve account.

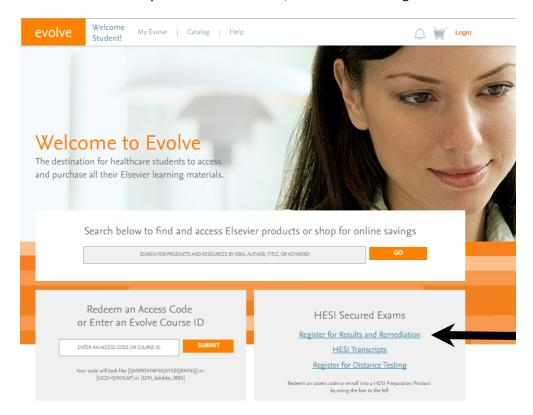
https://hesistudentaccess.elsevier.com/payments.html?PaymentID=22753

Payment Instructions:

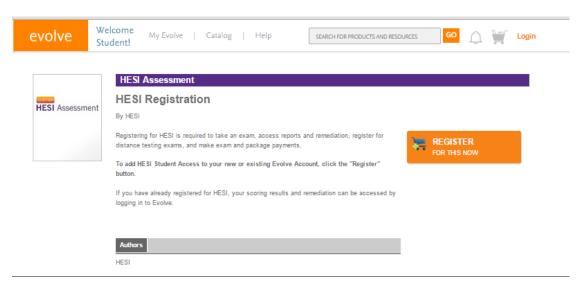
- 1. Create an Evolve Account and log in
- 2. Register for HESI
- 3. Go to Payments

1) How To Create an Evolve Account

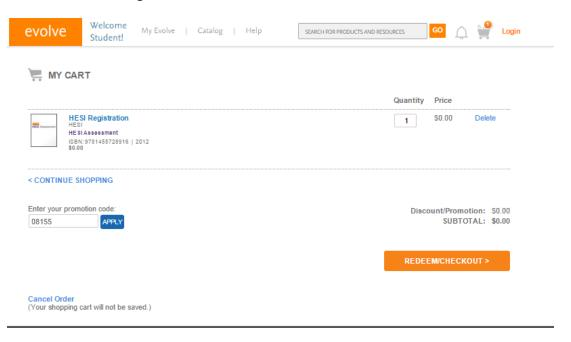
Under the box that says HESI Secured Exams, click on the link Register for Results and Remediation



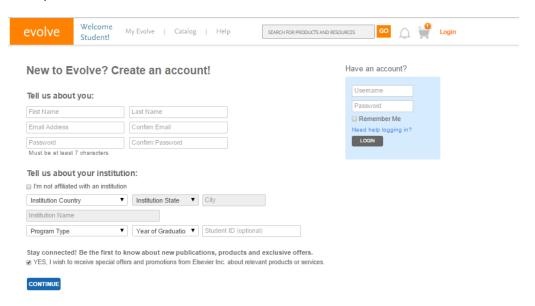
Click on the orange "register" button



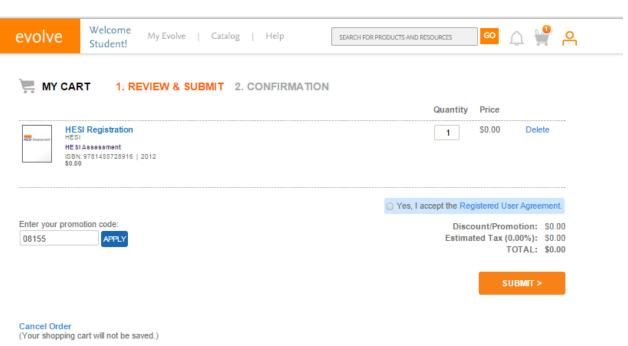
Now click on the orange "redeem checkout" button



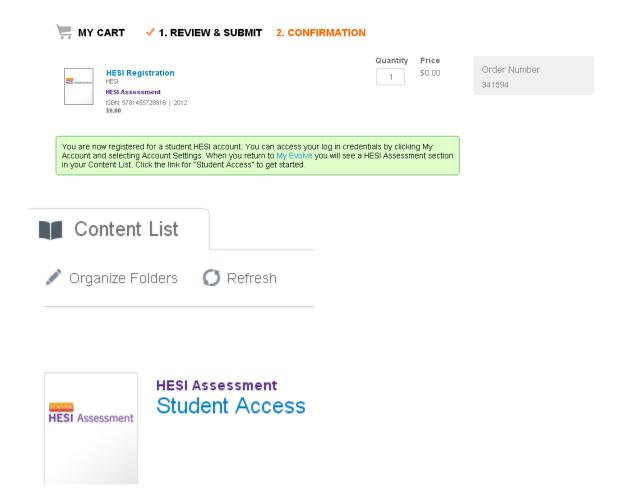
Fill in your information and click "continue"



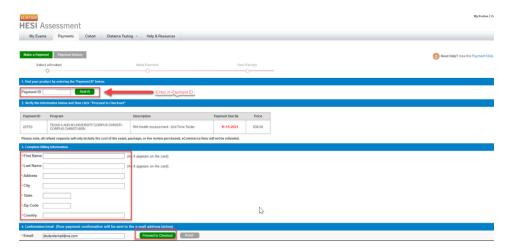
Accept the agreement by clicking on the box and then submit



Click on the My Evolve link in the green box to go to your HESI Student Access



3) Now you are ready to place the order. Fill out the information on the Payment form below and click "proceed to checkout." **The payment due date is not important**.



Fill out the credit card info on the screen below and you will receive a confirmation order receipt.

Credit Card Information	
Card Number:	×
Cards Accepted:	Visa - Discover - American Express - MasterCard
Card Type:	Discover ×
Exp Date:	02 🕶 / 2013 🕶 *
^s Required field	
Please note that we only support the US-English character set. In order to ensure that your transaction is processed correctly, please refrain from using International Characters. >> Continue Reset	
VERIFY»	
Norton	

If you have any difficulty contact SUPPORT at 800 950-2728.